#### **One-Day Pass**

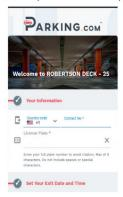
# **UAkron** Parking Validation

1 GO TO PARKING.COM & ENTER ZONE # BELOW



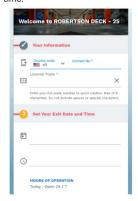


Parker follows Parking.com prompts to enter phone # & License plate info.



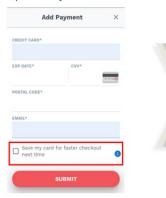
3 SELECT DATE & EXIT TIME

Parker selects parking date and exit



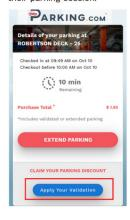
### ADD CREDIT CARD INFORMATION

Parker enters credit card information and taps Add Payment.



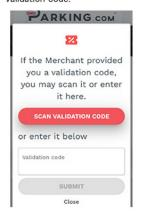
### 5 VALIDATE OR EXTEND TIME

Parkers can choose to validate or extend their parking session.



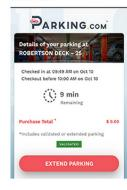
#### 6 REDEEM VALIDATI

Parker either enters or scans the validation code.



#### 7 VALIDATION CONFIRMED

Parking fee is reduced by the amount of validation.\*





#### END SESSION & VIEW RECEIPT

Parking session ends & receipt is displayed.





# TO LEARN MORE ABOUT VISITOR PARKING, SCAN OR CODE:



\*Parker's credit card is charged at the end of the session for any overages not included in validation.





info@uakronpark.com



330-972-7213



255 East Buchtel Ave